

# INTERNATIONAL AYURVEDIC MEDICAL JOURNAL







# A COMPARATIVE PHARMACOTHERAPEUTIC STUDY OF KHADIR AND NEEM ON DADRU

Ranjeet Kumar Kushwaha<sup>1</sup>, Sampurna Nand Tiwari<sup>2</sup>

<sup>1</sup>Assistant Professor (Dravyaguna Vigyan), N.A.M.C.H., Muzaffarpur, Bihar

<sup>2</sup>M.D (Ay.), Ph.D., professor, P G Dept. Of Dravyaguna Vigyan, Govt. Ayurveda College, Patna

Corresponding Author: dr.ranjeet101@gmail.com

https://doi.org/10.46607/iamj03p7032023

(Published Online: March 2023)

**Open Access** 

© International Ayurvedic Medical Journal, India 2023

Article Received: 28/03/2023 - Peer Reviewed: 15/04/2023 - Accepted for Publication: 30/04/2023.



## **ABSTRACT**

Dravyaguna is the backbone of Ayurvedic treatment. It studies the medicinal value of all the Dravyas. From the beginning, drugs obtained from plants are the main source to care the diseases and restore quality of life. *Khadira* is described under the group of *Kushthaghna*, *Udardaprashamana*, *Kashaya skandha gana* by *Charaka*, and *Salsaradi gana* by *Sushruta*. The plant contains *tannin*, *catechin*, *epicatechin*, *kaemferol alkaloids*, *flavonoids*, and *toxifolin*. In Ayurvedic texts, *Khadira* is considered a *Kushthaghna* and a single-used drug for all types of skin disorders thoroughly in both internal and external modes. In Charaka Samhita, *Neem* is classified as Kandughna Mahakashaya and also in the group of bitters i.e., Tiktaskandha. Sushruta has included *Nimba* under the group of Aragvadhadi Gana especially for 'Kusthaghna, Kandughna' and Vrana Shodhana, Guduchyadi Gana, 'Lakshadi Gana' especially for Kusthaghna and Krimighna. All the skin diseases in Ayurveda have been discussed under the broad heading of "Kushtha", which is further divided into Mahakushtha & Kshudrakushtha. Dadru is considered one of the kshudra kushtha. Acharya Charak mentioned Dadru in Kshudrakushtha, whereas Sushruta in Mahakushtha. Clinical study of any drug provides strong evidence regarding the action of a drug on a particular disease or system. Thus, this study has its own importance in medicine to assess the efficacy of the drug. So, both the drugs Khadira (*Acacia catechu* Willd.) Bark Churna and Neem (*Azadirachta indica* A. Juss.) Bark Churna was decided to use clinically on Dadru.

Key words: Khadira, Acacia catechu, Neem, Azadirachta indica, Dadru, Kushtha, catechin.

#### INTRODUCTION

Dravyaguna is the backbone of Ayurvedic treatment. It studies the medicinal value of all the Dravyas. From the beginning, drugs obtained from plants are the main source to care the diseases and restore quality of life. All the skin diseases in Ayurveda have been discussed under the broad heading of "Kustha", which is further divided into Mahakustha & Kshudra Kustha. Dadru is considered one of the kshudra Kustha. Acharya Charak mentioned Dadru in Kshudrakushtha [1], whereas Sushruta in Mahakushtha [2]. In my hospital (Govt. Ayurvedic College & Hospital, Patna) OPD I use to get a lot of patients daily with complain of raised vascular patches on their skin and itching. Patients also complain about the time taking procedure of treatment which they have gone through and the higher cost of medicines which gives an extra burden on the pocket of patients. These things propelled me to move forward towards the scientific approach and research work about the properties and functionalities of dravyas like Khadir and Neem and their superlative actions as 'Kusthaghna Dravyas'. I would like to make treatment feasible and costeffective. Medicine should be "Easy to prepare and easy to intake". The Khadir and Neem contain all the above explained properties with easily available in our surroundings. So, I decided to do my research work on the concerned topic- A Comparative Pharmacotherapeutic Study of Khadir and Neem on 'Dadru'.

#### KHADIRA:

**Botanical Classification** 

Botanical Name: Acacia catechu Willd.

Family Name: Mimosoideae

**Subfamily:** Melioidae **Kingdom:** Plantae – Plants

**Sub kingdom**: Tracheobionta – Vascular plants

Spermatophyta: Seed plants

**Division**: Magnoliophyta - Flowering plants **Class:** Magnoliopsida - Dicotyledons

Subclass: Rosidae

Order: Fabales

**Family:** Fabaceae - Pea family **Genus**: Acacia Mill. – Acacia

Species: Acacia catechu Willd. – black cutch

According to Ayurveda [3]: -

**Synonyms**: Khadira, Raktasara, Gayatri, Dantadhawana, Kantaki, Balapatra, Bahushalya, Yajniya.

**Vernacular names:** Sanskrit: Khadira, Raktasara, Gayatri, Dantadhawana, Kantaki, Balapatra, Yajniya., Hindi: Khaira, Kannada: Kaggali, English: Cutch tree

**Ayurvedic Properties:** 

Rasa - Tikta, Kashaya, Guna – Laghu, Ruksha

Veerya - Sheeta, Vipaka - Katu

Prabhava - Kushthaghna

**Doshaghnata** – Kapha Pittashamaka properties.

## **Chemical composition:**

The chief constituents of Heartwood are Catechin and catechutannic acid. The wood contains epicatechin, catechin, tetramer, dicatechin, gallocatechin, kaempferol, taxifolin, isorhamnetin, (+)-afzelechin, Acid hydrolysis of the gum afforded L-arabinose, D-galactose, D-rhamnose, aldobiuronic acid, etc.

## **NEEM**

**Botanical Classification: -**

**Botanical name:** Azadirachta indica A. Juss.

Family: Melioidae
Subfamily: Melioidae

Tribe: Melieae

English name: Neem tree

Kingdom: Plantae

**Order:** Rutales Sapindles

Genus: Azadirachta Juss in Mem. Mus Par, XIX

(1830) 220(Me168) 1830 Melia

Species: Indica

According to Ayurveda [4]: -

**Synonyms**: Nimba, Tiktaka, Arista, Hingu-niryasa, Pichumarda, Pichumanda, Paribhadra, Neta, Ya-

vanesta etc.

#### Vernacular names:

Hindi: Neem

English: Margosa tree Neem tree or Indian Lilac

Telugu: Vepa, Yapachettu Tamil: Vempu, Veppam Malayalam: Veppu

## **Ayurvedic Properties:**

Rasa - Tikta, Kashaya, Guna – Laghu, Veerya - Sheeta, Vipaka - Katu

**Doshaghnata** – Kapha Pittashamaka properties.

Chemical composition: -The constitute of different parts of the Neem tree has been studied extensively over the last few decades. Margosic acid, Nimbin, Nimbidin, Nimbinin, Azadirone, Kaempferol, Quercurcetin, Beta-Sitosterol, Vanillic acid, Meliacins, etc. have been isolated from Nimba.

#### **DADRU**

The human skin is the outer covering of the body and is the largest organ of the integumentary system. The skin has multiple layers of ectodermal tissue and guards the underlying muscles, bones, ligaments, and internal organs. Majority of the skin diseases are not fatal but create comparatively greater stress and strain on the patient. Skin diseases are more painful & irritant, some of them are contagious. All the skin diseases in Ayurveda have been discussed under the broad heading of "Kushtha", which is further divided into Mahakushtha & Kshudrakushta. Dadru is considered one of the kshudra kushtha. Acharya Charak mentioned Dadru in Kshudrakustha, whereas Sushruta in Mahakushtha. Dadru is mentioned under Kshudrakustha because of its relapsing nature, mild signs, and symptoms, local infection, and superficial in nature. Spreads slowly if not treated and its treatment is not difficult. As per the classical signs and symptoms of Dadru, it can be equated with Dermatophytosis.

#### **SAMPRAPTI (PATHOGENESIS):**

*Dadru* is involved in seven factors namely three Doshas and four dushyas i.e., Twak, Rakta, Mamsa & Lasika [5].

According to Charak Samhita (Chi. Ni 5/6), Due to various Nidana Sevana, Tridosha gets vitiated simultaneously & produces *Shaithilya* in the *Twaka*, *Mamsa*, *Rakta*, *and Ambu*. Then *Tridosha* gets seated in *Sithila dhatu* and vitiates them with *Lakshanotpatti* of *Kushtha Roga* [6].

#### **CLINICAL STUDY**

Dermatophytosis is the commonest dermatologic ailment coming under superficial fungal infections of

the skin. Taking a lead from the *Ayurvedic* description of *Kushtha*, Dermatophytosis can be correlated with *Dadru Kushtha*. The various classics of Ayurveda have described the therapeutic role of *Khadira* and *Neem* in many diseases specially in the treatment of *Dadru*. Clinical study of any drug provides strong evidence regarding the action of a drug on a particular disease or system. Thus, this study has its own importance in medicine to assess the efficacy of the drug. So, both the drugs Khadira (*Acacia catechu* Willd.) Bark Churna and Neem (*Azadirachta indica* A. Juss.) Bark Churna was decided to use clinically on Dadru to assess the reducing properties with the following aims and objectives.

#### **AIMS AND OBJECTIVES:**

- 1. To study the etiology, pathogenesis, and symptomatology of Dadru.
- 2. To assess the clinical effect of Khadira Bark Churna and Neem Bark Churna on Dadru.
- 3. To find out whether the drug possesses any side effects or not.

#### **MATERIALS AND METHODS:**

## 1. Criteria for selection of patients:

For the present study, patients with classical signs and symptoms of Dadru who were attending the O.P.D. & I.P.D. of Research unit of Govt. Ayurvedic College and Hospital, Kadamkuan, Patna, were randomly selected for the study. As per the proforma, the detailed history, clinical examination, and investigations were done and recorded. Consent from the patient/guardian prior to inclusion into the study has been taken.

2. **Preparation of Drug:** Fine powder of *Khadira* stem bark and *Neem* stem bark.

#### 3. Criteria for exclusion:

- a. Patients of age less than 15 years and more than 70 years.
- b. Irregular and complicated patients having H/o diabetes, asthma, etc.
- c. Patients on corticosteroid therapy.

## 4. Criteria for diagnosis:

 a. For the diagnostical purpose, the classical signs and symptoms described in different samhitas have been taken up.

- A detailed proforma incorporating all the classical signs and symptoms of the disease has been prepared.
- 5. **Duration of treatment:** The duration of treatment was 90 days, with every 15 days follow-up. The record of the patients was maintained for three months.

Assessment of the total effect of therapy: The observations of signs and symptoms and other clinical parameters were recorded before and after the treatment. The data obtained were analyzed statistically and the assessment of therapy was.

**7. Follow-up:** The patients were followed up every 15 days for 3 months.

#### MANAGEMENT OF THE PATIENTS:

All the patients selected for the clinical trial have been studied into **three** groups.

**Group A:** Patients were treated with Khadira Stem Bark Churna.

**Number of patients**: – In this group, 20 patients were selected.

**Duration**: - 03 months, **Dose**: - 3 grams Twice daily.

**Group B:** Patients were treated with Neem Stem Bark Churna.

**Number of patients**: – In this group, 20 patients were selected.

**Duration**: - 03 months, **Dose**: - 3 grams twice daily.

**Group C:** Patients were treated with Khadira Stem Bark Churna and Neem Stem Bark Churna.

**Number of patients**: – In this group, 20 patients were selected.

**Duration**: - 03 months, **Dose**: - 3gm. (1.5gm.+ 1.5gm.) twice daily.

## **OBSERVATIONS & RESULTS**

## PRESENTATION OF DATA:

The data collected and compiled from this clinical trial are sorted out and processed further by implying various statistical methods and presented in tabular form in the following sequence.

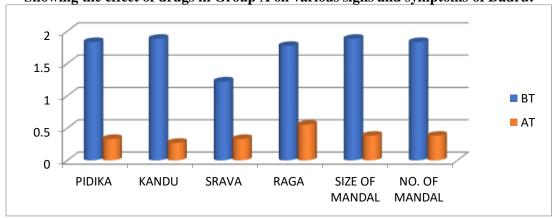
- ➤ General observations viz. age, sex, religion, etc.
- Nidanatmaka and Lakshanatmaka parikshana.
- ➤ The results of therapy were evaluated on the basis of improvement in subjective and objective parameters of various rating scales.

## **OBSERVATIONS:**

A total of 60 patients of Dadru were registered in the present study. Out of which 6 patients discontinued the treatment before completion of the course against the medical advice. Hence, the total number of patients is 54 for the present study. The observations made during the course of the study were presented as follows:

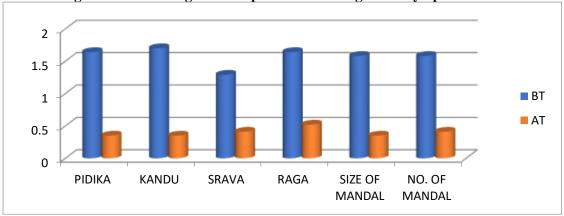
A total of 20 patients were registered in each group. In Group A, 18 patients had completed clinical trials and 2 patients were dropped out. In Group B, 17 patients had completed clinical trials and 3 were dropped out. In Group C, 19 patients had completed clinical trials and 1 dropped out. The data collected and compiled from this clinical trial were sorted out and processed further by subjection to varied statistical methods and presented in tabular form in the following sequence.

# GENERAL DATA OF 54 PATIENTS OF DADRU IS SHOWN AS FOLLOWS: Showing the effect of drugs in Group A on various signs and symptoms of Dadru:

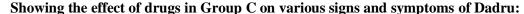


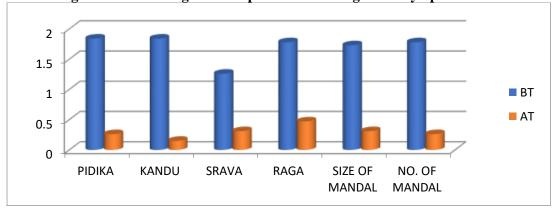
From the above table, it can be observed that the effect of Khadira Bark Churna is highly significant at the level of P< 0.001 in Pidika, Kandu, Srava, Raga, Size of Mandal, and No. of Mandal and % relief is 81.81, 85.29, 72.72, 68.75, 79.41, and 78.78 respectively.

Showing the effect of drugs in Group B on various signs and symptoms of Dadru:



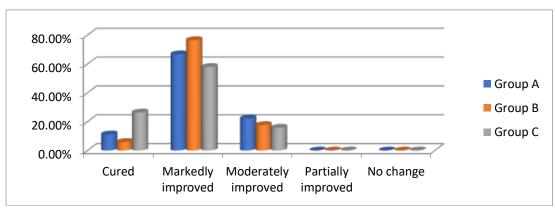
From the above table, it can be observed that the effect of Neem Bark Churna is highly significant at the level of P< 0.001 in Pidika, Kandu, Srava, Raga, Size of Mandal, and No. of Mandal and % relief is 78.57, 79.31, 68.18, 67.85, 77.77, and 74.07 respectively.





From the above table, it can be observed that the effect of Khadira Bark Churna and Neem Bark Churna is highly significant at the level of P< 0.001 in Pidika, Kandu, Srava, Raga, Size of Mandal and No. of Mandal and % relief is 86.21, 89.41, 74.50, 72.31, 84.67, and 82.17 respectively.

#### **Results**



Regarding the overall effect of Trial Drugs in all three groups, it is evident from the above table that 14.81% of patients were completely cured, 66.66% of patients were markedly improved, and 18.51% of patients were moderately improved with the treatment.

Table: - Showing the comparative effect of trial drugs on Dadru after treatment: -

Sign & Symptoms	Percentage relief	Percentage relief		
	Group A	Group B	Group C	
Pidika	81.81	78.57	86.21	
Kandu	85.29	79.31	89.41	
Srava	72.72	68.18	74.50	
Raga	68.75	67.85	72.31	
Size of Mandal	79.41	77.77	84.67	
No. of Mandal	78.78	74.07	82.17	

## DISCUSSION

The present research work has been carried out with a view to provide a scientific basis for the claims made in various Ayurvedic texts regarding the Dadrughna property of *Khadira Bark Churna* and *Neem Bark Churna*. The drugs were subjected to clinical and experimental studies. The study comprises drug review, disease review, pharmacognostical study, phytochemical study, and pharmacological study. The various classics of Ayurveda have described the therapeutic role of *Khadira* and *Neem* in many diseases, especially in the treatment of *Dadru*.

**DRUG REVIEW:** The various classics of Ayurveda have described the therapeutic role of *Khadira* and *Neem* in many diseases, especially in the treatment of *Dadru*.

KHADIRA: Acacia catechu Willd.

In Charaka Samhita *Khadira* is classified as *Kusthaghna Mahakashay* <sup>[7]</sup>, Udardaprashamana Mahakashaya along with Kashaya skandha. It can be consumed in churna form as well as decoction. Churna of Khadira bark has Dadru, Kilas, Kitibha, Pama, and Kusthaghna properties <sup>[8]</sup>. 
The Gana is described under the group of *Salasaradi gana* <sup>[9]</sup> according to Acharya Sushruta. The Gana is also indicated in *Kustha*. Prameha has Pandu roga nasak properties.

NEEM: Azadirachta indica A. Juss.,

In Charaka Samhita, *Neem* is classified as Kandughna Mahakashaya <sup>[10]</sup> (the great decoction destroying itching) and also in the group of bitters i.e., Tiktaskandha. *Nimba* also comes by the synonyms *Arista* 

(harmless) and *Pichumarda* (alleviating skin diseases including leprosy). Kwatha of Nimba-bark (Mahatiktak ghrita) has Kushtha, Raktapitta. Visarp, Pandu roga, Pama, *Kandughna* properties.

त्रिफलापटोलिपचमर्दपर्पटकम्कृष्ठानि

रक्तपित..C.S.Chi.7/144-150

Sushruta has included *Nimba* under the group of Aragvadhadi Gana especially for 'Kusthaghna, Kandughna [11],' and Vrana Shodhana, Guduchyadi Gana, 'Lakshadi Gana' especially for Kusthaghna and Krimighna. These Gana are also indicated in diabetes and Skin diseases.

## **Disease Review:**

Table - Literary Survey of Kushtha and Dadru:

Literature	Reference of Kushtha	Reference of Dadru
Veda	Rigveda (1/32/2), Atharva Veda (7/74)	Atharva Veda
	Brahmana literature	
Purana	Agni Purana (120/3)	
	Garuda Purana (175-176, 194-198)	
Smriti	Manu Smriti	
Samhitas	Charaka Ni. 5, Chi. 7	Charaka Chi. 7
	Sushruta Nidana Sthana 5, Ni.13	Sushruta Nidana Sthana 5
	Harita 3 <sup>rd</sup> Sthana 39 <sup>th</sup> Chapter Kushtha Chikitsa	Harita 3 <sup>rd</sup> Sthana 39 <sup>th</sup> Chapter
	Kashyapa Chi. Sthana, Kushtha Chikitsa (page116)	Kashyapa Chi. Sthana, Kushtha Chikitsa
		(page116)
	Bhel	Bhel Chi. 6
Samgraha	A.S.Ni. 14	A.S.Ni. 14/9-10
	A.H.Ni. 14	A.H.Ni. 14
	Madhava Nidana Chapter 49	Madhava Nidana Chapter 49

Dadru is mentioned under Kshudrakustha because of its relapsing nature, mild signs, and symptoms, local infection, and superficial in nature. Spreads slowly if not treated and its treatment is not difficult. As per the classical signs and symptoms of Dadru, it can be equated with Dermatophytosis.

## **SAMPRAPTI (PATHOGENESIS):**

According to Charak Samhita, Due to various Nidana Sevana, Tridosha gets vitiated simultaneously & produces *Shaithilya* in the *Twaka, Mamsa, Rakta, and Ambu*. Then *Tridosha* gets seated in *Sithila dhatu* and vitiates them with *Lakshanotpatti* of *Kushtha Roga*.

# Overall Effect of therapy:

The data on the total effect of therapy was provided.

- ✓ Cured 8 patients (14.81%).
- ✓ Marked improvement in 36 patients (66.66%).
- ✓ Moderate improvement was obtained in 10 patients (18.51%).
- ✓ Out of 54 patients, there was no case of partial improved.
- ✓ No effect of therapy was found in 0% of patients.

#### PROBABLE MODE OF ACTION:

According to Acharya Charak, Dadru is Kapha Pitta Pradhan Tridoshaj Vyadhi, which causes itching, Pidika, Inflammation, and Rag or Fainting of Skin. Dermatophytosis is a fungal disease. Both drugs *Khadira* and *Neem* have *Kapha Pitta Shamaka property*. So, the Kapha Pitta Shamaka properties of the drugs minimize the symptoms of disease and act as follows.

# Probable mode of action of group A drugs:

Khadira has Kushtghna action. Its properties and actions are explained as follows:

- ➤ **Tikta Rasa** of Khadira has Kandughna, Kusthaghna, Krimighna, Dahaprashamana, etc. properties, it controls Dadru effectively.
- Kashaya Rasa of Khadira having Ropana, Savarnikarana, Pitta Kapha shamaka, etc. properties, it controls Dadru effectively.
- By Laghu Guna property it enters each cell, and Srotas of the Body and thus corrects the Sroto and Dhatus dusty by its actions like Pachana, Shodhana, Kleda prasadana, Vishada, etc.
- By Ruksha Guna property it controls Kapha dosha thus helping in combating Dadru.

- ➤ Sheeta Virya of drug pacifies Pitta and Rakta. Both Pitta and Rakta play an important role in inflammation. It stops secretion due to Vishyandana properties.
- **Katu Vipak** of the drug pacifies Kapha dosha.

## Probable mode of action of group B drugs:

The mechanism by which the drug helps in combating Dadru may be said on the basis of clinical trials by its Kusthaghna action. Its properties and actions are explained as follows:

- ➤ **Tikta Rasa** of Neem has Kandughna, Kusthaghna, Krimighna, Dahaprashamana, etc. properties, and it controls Dadru effectively.
- ➤ Kashaya Rasa of Neem having Ropana, Savarnikarana, Pitta Kapha shamaka, etc. properties, it controls Dadru effectively.
- Katu Vipak of the drug pacifies Kapha dosha.
  Probable mode of action of group C drugs:
- ➤ It has also Kushthaghna and Kandughna action.
- ➤ These drugs accelerate Kushthaghna's action better than the other two groups' drugs, it may be said on the basis of clinical trials.

It may be the synergistic effect of both drugs when used together.

#### CONCLUSION

At the end of the study, the following conclusion can be drawn on the basis of observations made, results achieved and thorough discussion in the present context and it can be summarized as below: Dadru is a type of Kushtha. Neem Bark Churna possesses good Kushthaghna, Kandughna, and Krimighna properantifungal, antimicrobial, It has inflammatory, antioxidant, etc. activities which play an important role in Kushtha. Khadira Bark Churna is Dadru nashak by its Kushthaghna, Kandughna, and Krimighna properties. It has antifungal, antimicrobial, anti-inflammatory, antioxidant, etc. activities which play an important role in Kushtha. On the basis of these findings, it can be concluded that both drugs while used together are more effective than separate use. Lastly, it may be concluded that this was a pilot study done with the help of very limited resources, vet it has been tried up to the best effort to perform all studies very scientifically and carefully.

#### **REFERENCES**

- Charaka Samhita Part-2 Chikitsa sthan 7/23, Agnivesh, Revised by Charaka and Dridhabala, Vidyotini Hindi commentry by Pt. Kashi Nath Shastri and Gorakha Nath Chaturvedi, Chaukhamba Sanskrit Series, Varanasi, Reprint 2012.
- Sushruta Samhita Part-1 Nidanasthana 5/8, Hindi commentary by Kaviraj Ambika Dutt Shastri, A.M.S., Chaukhamba Sanskrit Series, Varanasi, Reprint 2011.
- Dravyaguna Vigyan, Volume 2, Khadira page no. 159, Prof. P.V. Sharma Chaukhamba Bharati Academy, Varanasi.
- Dravyaguna Vigyan, Volume 2, Neem page no. 149, Prof. P.V. Sharma Chaukhamba Bharati Academy, Varanasi.
- Charaka Samhita Part-2 Chikitsa sthan 7/9-10, Agnivesh, Revised by Charaka and Dridhabala, Vidyotini Hindi commentry by Pt. Kashi Nath Shastri and Gorakha Nath Chaturvedi, Chaukhamba Sanskrit Series, Varanasi, Reprint 2012.
- Charaka Samhita Part-1 Nidan sthan 5/6, Agnivesh, Revised by Charaka and Dridhabala, Vidyotini Hindi commentry by Pt. Kashi Nath Shastri and Gorakha Nath Chaturvedi, Chaukhamba Sanskrit Series, Varanasi, Reprint 2012.
- Charaka Samhita Part-1 su. sthan 4/13, Agnivesh, Revised by Charaka and Dridhabala, Vidyotini Hindi commentry by Pt. Kashi Nath Shastri and Gorakha Nath Chaturvedi, Chaukhamba Sanskrit Series, Varanasi, Reprint 2012.
- Charaka Samhita Part-1 su. sthan 3/3-6, Agnivesh, Revised by Charaka and Dridhabala, Vidyotini Hindi commentry by Pt. Kashi Nath Shastri and Gorakha Nath Chaturvedi, Chaukhamba Sanskrit Series, Varanasi, Reprint 2012.
- Sushruta Samhita Part-1 Sutrasthan 38/12-13, Hindi commentary by Kaviraj Ambika Dutt Shastri, A.M.S., Chaukhamba Sanskrit Series, Varanasi, Reprint 2011.
- 10.Charaka Samhita Part-1 su. sthan 4/14, Agnivesh, Revised by Charaka and Dridhabala, Vidyotini Hindi commentry by Pt. Kashi Nath Shastri and

- Gorakha Nath Chaturvedi, Chaukhamba Sanskrit Series, Varanasi, Reprint 2012.
- 11. Sushruta Samhita Part-1 Sutrasthan 38/6-7, Hindi commentary by Kaviraj Ambika Dutt Shastri,

A.M.S., Chaukhamba Sanskrit Series, Varanasi, Reprint 2011.

Source of Support: Nil

**Conflict of Interest: None Declared** 

How to cite this URL:Ranjeet Kumar Kushwaha & Sampurna Nand Tiwari: A Comparative Pharmacotherapeutic Study of Khadir and Neem on Dadru. International Ayurvedic Medical Journal {online} 2023 {cited March 2023} Available from: <a href="http://www.iamj.in/posts/images/upload/215\_223.pdf">http://www.iamj.in/posts/images/upload/215\_223.pdf</a>